


ROLLER SHADE FEATURES





FABRIC ZIP SIDE CHANNELS

- Slim 35mm wide channel
- Zipped-edge fabric retention
- Wider 56mm channel also available




CONSTANT TENSION SPRING

- 4kg pull force per unit
- Tension is constant throughout extensions and retraction
- Fabric under tension at any angle



HEADBOXES

- 100 x 92.5mm and 125 x 117.5mm headboxes to suit blind size
- Connects to side channel with sturdy steel legs
- Fascia removable within 100mm or 125mm



CONTROL OPTIONS

- Motorised (recommended)
- Crank-handle with reduction gear (limited sizes)

MOTORISATION CONTROLS



- Hardwired Switch
- Radio remote control
- Digital and IP communication
- Integration and control systems

FABRIC OPTIONS

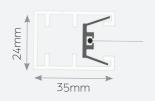


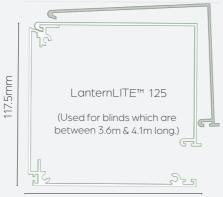
- Dimout fabrics for light filtering and privacy
- Sunscreen fabrics for glare control with views out
- Blackout fabrics for room darkening

FABRIC RETENTION SIDE CHANNELS

SYSTEM SPECIFICATION

LANTERNLITE™ HEADBOX DIMENSIONS







125mm 100mm